ROOFING

LEXBASE G 2 IN 1 ROOF COMPOSITE PANEL

DESCRIPTION & USE

An insulation overlay-protection board composed of a heavy duty non-woven polyester modified bitumen base sheet membrane, enhanced with glass fiber strands and selected SBS, factory laminated tto a glass mat roof board with coated fiberglass facers and an enhanced mold-resistant gypsum core. LEXBASE G is used as an insulation overlay-protection board in the field of the roof or parapet upstands in the roofing system.

TECHNICAL DATA

Width x Length	Total Weight	Total Thickness
914 mm x 2438 mm x 6.35 mm (3' x 8' x 1/4")	18 kg (40 lbs)	8.64 mm (0.34")
914 mm x 4876 mm x 6.35 mm	36 kg	8.64 mm
(3' x 16' x 1/4") - folded in half	(80 lbs)	(0.34")
914 mm x 2438 mm x 12.7 mm	36 kg	14.9 mm
(3' x 8' x 1/2")	(80 lbs)	(0.59")
914 mm x 4876 mm x 12.7 mm	72.5 kg	14.9 mm
(3' x 16' x 1/2") - folded in half	(160 lbs)	(0.59")

Renforcement Membrane	180 g/m²	
Upper Side	Heat-weldable surface	
Cold Flex	Pass, °C (°F) (ASTM D-6164)	
Tensile Strength (MD and XD)	Pass, kN/m (lbf/in) (ASTM D-6164)	
Tensile Tear (MD and XD)	Pass, N (lbf) (ASTM D-6164)	
Ultimate Elongation (MD and XD)	Pass, % (ASTM D-6164)	
Tear Strength (MD and XD)	Pass, N (lbf) (CGSB-37.56-M)	
Lap Strength (MD and XD) 5D to 23°C (73.4 °F)	Pass, kN/m (lbf/in) (CGSB-37.56-M)	
Strain Energy (MD and XD) 5D to 23°C (73.4 °F)	Pass, kN/m (CGSB-37.56-M)	
Static Punture	Pass, N (lbf) (CGSB-37.56-M)	

STORAGE

This product should always be covered to be protected from inclement weather.

Glass Mat Gypsum Roofing Board				
Coated Fiberglass	Coated Fiberglass			
≥ 178 N (40 lbf)	≥ 356 N (80 lbf)			
N/A	≤ 6.4 mm (2/8")			
≥ 67 N (15 lbf)	≥ 67 N (15 lbf)			
Non-combustible	Non-combustible			
0 0	0 0			
R=0.23	R=0.23			
≤ 10 %	≤ 10 %			
25 perms	24 perms			
66.7 mm (2-5/8")	127 mm (5")			
900 psi	900 psi			
Score of 10i	Score of 10			
UL certified FM Approved	UL certified FM Approved			
1219 mm (4')	1829 mm (6')			
	6.35 mm $(1/4")$ Coated Fiberglass $\geq 178 \text{ N} (40 \text{ lbf})$ N/A $\geq 67 \text{ N} (15 \text{ lbf})$ Non-combustible00R=0.23 $\leq 10 \%$ 25 perms66.7 mm (2-5/8")900 psiScore of 10iUL certified FM Approved			

¹ Specified values per ASTM C1177, tested in accordance with ASTM C473.

 $^{\rm 2} {\rm Tested}$ in accordance with ASTM E136.

 $^{\scriptscriptstyle 3}\text{Tested}$ in accordance with ASTM E84.

- ⁴Tested in accordance with ASTM C518.
- $^{\scriptscriptstyle 5}$ Tested in accordance with ASTM E96.

⁶ Specified values per ASTM E661.

 7 Tested in accordance with ASTM C473, annex X3.

⁸ Tested in accordance with ASTM D3273.

INSTALLATION

The composite board can be adhered with selected adhesives, hot asphalt or mechanically fastened. For more information on the securement patterns and proper adhesives, please consult your LEXCOR representative.

COMMERCIAL BUILDING PRODUCTS

Ontario & Western Canada 1.800.268.2889 / Quebec & Atlantic Canada 1.800.363.2307

Distr. By/Par Lexsuco 2010 Corporation, 3275 Orlando Drive, Mississauga, ON, L4V 1C5

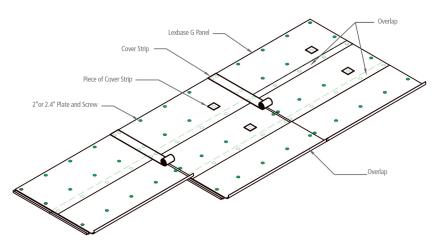
LEXBASE G

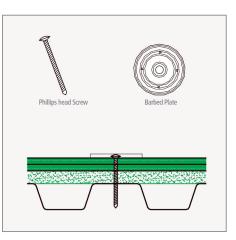
INSTALLATION DIAGRAM FOR MECHANICAL FASTENING

INSTALLATION DIAGRAM FOR MECHANICAL FASTENING

DETAIL #1

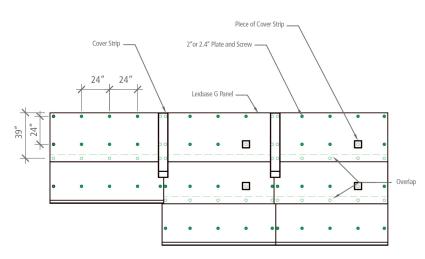






Cover Strip is required even if the cap sheet is installed in the same day.

DETAIL #2



Mechanical fasteners must penetrate at least $\frac{34}{4}$ in steel deck, 25.4 mm (1") in wood deck and $\frac{1}{2}$ in plywood deck. For steel deck, the fastener must penetrate the deck on the higher part of the flute (see detail 3). Use 50 mm (2") or 60 mm (2.4") barbed steel plates depending on the application. Fasteners should be placed at a minimum 1" of the edge of the panel to provide adequate support.

